



Motorist Modernization Advisory Board – Phase II Meeting Tuesday, February 14, 2023 2:30 to 4:00 PM VIA: Microsoft Teams

Invitees

Stephen Boley
Capt. Jason Britt
Brett Saunders
Jay Levenstein
Steve Burch
Scott Lunsford
Sherri Smith
Sgt. Derek Joseph
TBD

Representing

FLHSMV
FLHSMV
FLHSMV
FLHSMV
FLHSMV
Florida Tax Collectors
Florida Tax Collectors
Law Enforcement
Law Enforcement

Agenda

- Roll Call
- Welcome
- Review and Approval of Last Meeting Minutes
- IV&V Update
- MM Phase II Program Update
 - Project Updates
- Stakeholder Outreach Update
- Communications Update
- Q&A
- Adjourn





Motorist Modernization Advisory Board – Phase II Meeting Tuesday, January 10, 2023 2:30 to 4:00 PM VIA: Microsoft Teams

WELCOME AND INTRODUCTIONS

• The meeting was called to order at 2:30 p.m. Terrence Samuel began the meeting by welcoming members and visitors and proceeded with the roll call of board members.

Advisory Board Phase II members included:

- Capt. Jason Britt
- o Brett Saunders
- Jay Levenstein
- Scott Lunsford
- Sherri Smith
- Sgt. Derek Joseph
- Steve Burch
- Stephen Boley
- Additional FLHSMV members included Catherine Alvarez, Michael Anderson, Elise Batchelor, Stacey Bayyari, Briandra Diggs, Laura Freeman, Sondra Howard, Wendy Hughes, Chad Hutchinson, Patricia Joseph, Scott Lindsay, Pavel Machado, Wendy Mechlin, Judy Moats, Ann Naiman, Travis Pelham, Aundrea Powell, Rachel Ramos, Terrence Samuel, Corrine Taylor, Cathy Thomas, Scott Tomaszewski, and Christie Utt.
- Visitors included Joseph Weldon from Accenture, Margie France with Ernst & Young, Lisa Cullen with the Florida Tax Collectors attended. Addison Gould and Piers Sketch also attended.

REVIEW OF MEETING MINUTES

Rachel Ramos reviewed the meeting minutes from December 13, 2022. No corrections were
identified. A motion to approve the minutes was accepted by the board members and the
December 13, 2022, meeting minutes were approved.

PHASE II IV&V UPDATE

Margie France presented an overview of the IV&V report for Phase II. The current risk state
was green. There were no open deficiencies to report. The schedule performance index was
0.994. 14 of 1,736 total tasks contained in the project schedule were late. The program
completion date was forecasted to be 12.9 days late.

FINANCIAL REVIEW

• Judy Moats presented a Phase II financial review. The Phase II budget for the 2022 – 2023 fiscal year is approximately \$9.9 million. Approximately \$4.2 million was expended as of December 2022 with a 0% variance and approximately \$5.7 million in remaining funds.





PHASE II PROJECT UPDATE

- Joseph Weldon discussed Phase II issues impacting the program. These included:
 - o Issue 15 Developer Vacancies The team has a total of three vacancies.
 - Issue 20 Phase II Development and Testing The team is trending behind on multiple milestones.
 - Issue 35 Not Sufficient Backlog for Sprint Planning The team continues to work on completing two sprints worth of stories refined prior to sprint planning.
 - Risk 107 SME Loss Realized The Enterprise team continues to work through the NMVTIS stories with AAMVA and Team A (Title and Registration).
 - He mentioned there are also late training tasks related to training material development for MyDMV Portal and Title and Registration.
 - He stated Florida Smart ID (FSID) Phase III tasks are also late due to the amendment updating the schedule, which has not been signed by Thales, yet.
- Mr. Weldon stated Team A continued to trend behind on Milestone I. SEU continued to test 23 remaining stories. The team is trending behind on refinement, development, and testing for Milestone J. Most of these stories are related to the NMVTIS webservice integration. The team continued to work on refinement and development for Milestones K and L. Development continued for personalized plates, specialty plate voucher, and express renewal for Milestone L. For the Milestone M, HIP Sprint, the team will continue to work on change requests for NMVTIS.
- Mr. Weldon stated Team B (MV Globals) continued to work on completing the motor vehicle
 history inquiry screens for Milestone K with three stories remaining to develop and 27 to test.
 The team continued to work on Milestones L and M, which includes work on the motor vehicle
 records request queue and fleet stories.
- Scott Tomaszewski stated the IFTA/IRP team completed Milestone H on December 20, 2022, and concluded all planned interface work. With interface development completed, resources have transitioned into a developer support role mitigating blockers reported by the vendor as they work to complete their configuration by April 2023 throughout Milestone N. The development stoplight report is green awaiting confirmation of five urgent bug fixes returned to the vendor for inspection. The team also researched and resolved blockers to financial reports that impacted distribution end-to-end testing. The testing stoplight report is green as they continue testing the Celtic Release 2.3 part 3 and IRP distribution end-to-end testing obligations.
 - Key dependencies for the team included:
 - The vendor requested us to complete the remaining phases of testing directly in the stage environment. The age of the converted data loaded into their system aligns with the age of data residing in the stage backend databases.
 - o Key risks and issues for the team included:
 - Issue 71 (previously reported as Issue 75) IFTA Distribution Process The end of day report issues was resolved and tested by accounting allowing Change Request 25 to be marked complete on January 9, 2023. This issue is considered closed.
 - o Important activities for the team included:
 - Transition testing to the stage environment.
 - Provide support for vendor configuration through April 2023.
- Mr. Weldon stated the FSID team submitted Deliverable 38 and it is currently under review. The team also began refinement on these stories. The team continued to meet with Thales to





discuss designs for the verifier app and holder app. Thales also submitted their backend and interface designs for our review.

- o Important activities for the team included:
 - Deliverable 38 Insurance Notifications Design due December 16, 2022
 - Release 3 TBD:
 - Registration/Insurance (House Bill 0749)
 - Online Authentication
 - High-Level Schedule:
 - Requirements Approved January 2023
 - Development Complete March 2023
 - UAT Complete April 2023
 - Production Demo May 2023
- Key dependencies for the team included:
 - Keep initial release meaningful but sized for "success" given short timeline.
 - Other vendors are dependent upon Thales Remote Enrollment updates.
- Risks and issues for the team included:
 - Issue 42 Risk 94 Realized FSID Onboarding Trending Late
 - Issue 62 FSID Phase 3 Delayed Start
- Michael Anderson stated the Enterprise Content Management (ECM) team had one document type remaining for the motor vehicle documents concerning inspections. The conversion has been completed and SEU is currently validating the documents. The long-term storage has been installed in the datacenter.
 - o Important activities for the team included:
 - One document type remaining for sample conversion (MVVI)
 - Conversion in progress, SEU will validate the documents
 - Production configuration update for MVVI needed (on hold until after state-tostate deployment/Go-Live)
 - NPS to start building production iterations
 - Discussions continue to ensure change management and support process alignment between HSMV and NPS
 - Long-term storage scheduled to be available by end of January 2023
 - Started planning effort for DLSCAN conversion
 - o Key dependencies for the team included:
 - Production conversion dependent on completion of successful sample conversion
 - Availability of Conversion Hardware to begin production conversion
 - Risks and issues for the team included:
 - Risk 101 Delays in configuring new documents in OnBase could cause schedule delays.
 - Risk 106 If long term storage is not procured, the ECM schedule could experience further delays.
- Aundrea Powell stated the MyDMV Portal/Fleet team is currently working in Milestone M, Sprint 43. They are working on the approved Change Request 31 for Parking Permits (Renewals (testing complete), Replacements, and Subsequent). The team continued to develop Milestone L stories. The team paused coding on development for MyDMV Portal authentication for FSID pending completion of Change Request work and additional discussions with Salesforce.





- Important activities for the team included:
 - Determined critical Items for MyDMV Backlog Change Request
 - Continued design questions for Kiosk, inventory control, printing and in-office pick-up for issuances in MyDMV Portal team backlog
- o Key dependencies for the team included:
 - There are dependencies on the approval and prioritization of new features and any features that can be deployed earlier than the approved release schedule.
 - There are cross-team dependencies on readiness of the code from Teams A and B.
- o Risks and issues for the team included:
 - Issue 15 Two developer vacancies currently
 - Issue 70 Cross-team dependency upgraded to an issue. The team is currently impacted by core requirements and coding.

ORGANIZATIONAL CHANGE MANAGEMENT UPDATE

 Elise Batchelor stated the Organizational Change Management team is planning their Change Champion Kick-Off on February 8 – 9, 2023. Approximately 70 Change Champions have been identified from internal and external stakeholders.

STAKEHOLDER OUTREACH & COMMUNICATIONS UPDATE

- Ann Naiman stated a meeting was held with Grow Financial Credit Union in South Florida to discuss FSID.
- The Policy and Procedure User Guide working groups have received the next set of assignments. The IFTA/IRP working group continued to work on building bridges between the COTS and ORION.

Q&A

There were no questions or concerns from members present.

ADJOURNMENT

- Mr. Samuel adjourned the meeting at approximately 2:50 p.m.
- The next Advisory Board Phase II Meeting is scheduled for February 14, 2023.

Note: Handouts at this meeting included:

Consolidated in a meeting packet and emailed to members:

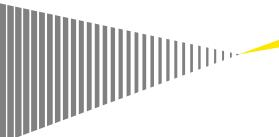
MM Advisory Board Phase II Agenda	1 Page
MM Advisory Board Phase II Meeting Minutes (12/13/22)	4 Pages
Phase II IV&V Update	8 Pages
Financial Review	6 Pages
Phase II Traffic Light Report	1 Page
Phase II Project Updates – State of the State	5 Pages

Motorist Modernization Program Phase II (MMP2)

State of Florida Department of Highway Safety and Motor Vehicles (FLHSMV)

Independent Verification and Validation (IV&V)
Advisory Board Presentation

14 February 2023





Topics for discussion

- General IV&V overview
- Overall risk state and trending
- Project complete date slippage
- IV&V ratings summary
- Key indicators
- Open deficiencies and actions

Data contained in this MAR is as of 31 December 2022



General IV&V overview

Overall IV&V risk state:

Green

IV&V risk state

- The overall IV&V risk state for the project is Green (no issues).
- There are no open IV&V deficiencies.

The MMP2 Project is within established schedule performance thresholds

- The SPI is 0.993 and the four-week moving average is *not improving*.
- 17 of 1,748 total tasks (0.97%) contained in the project schedule are late.
- SV is currently -555.3 hours and the four-week moving average is *not improving*
- TSPI is 1.024 and the four-week moving average is *not improving*.

The MMP2 Project is within established cost performance thresholds

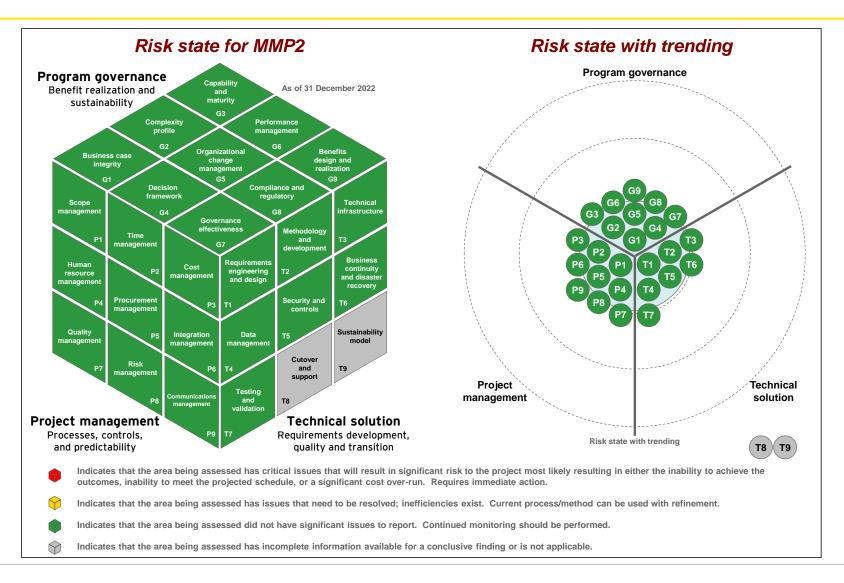
- The CPI is 1.000 and the four-week moving average is **steady**.
- CV is currently 0.0 hours and the four-week moving average is steady.
- The Project is currently on budget based on provided budget and spending information.

The MMP2 Project is behind schedule

- The Project completion date is forecast to be 21 December 2025, 13.5 days late.
- The FV is 125.0 days.
- The four-week moving average is not improving.

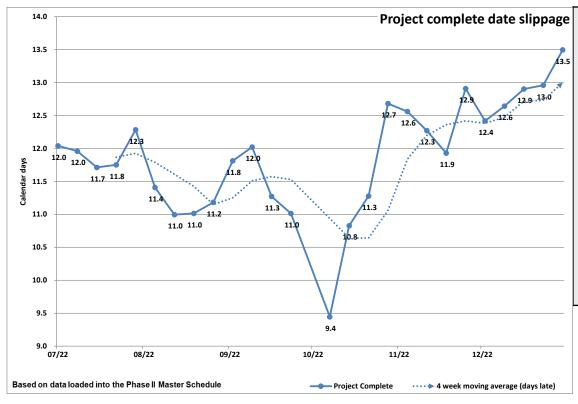


Overall risk state and trending





Project complete date slippage



- This chart shows the forecast slippage of the project complete milestone based on historical performance using the schedule performance index (SPI).
- Summary:
 - The Project completion date is forecast to be 21 December 2025, 13.5 days late.
- Conclusions:
 - The four-week moving average is not improving.
 - The MMP2 Project is behind schedule



Key indicators

Supporting information

Indicator	Value	Comment
Is the project approach sound?	Yes	
Is the project on time?	No	 The MMP2 Project is within established schedule performance thresholds The completion date is forecast to be 21 December 2025, 13.5 days late. The FV is 125.0 days. The SPI is 0.993 and the four-week moving average is <i>not improving</i>. 0.97% total tasks contained in the project schedule are late and the four-week moving average is <i>not improving</i>. SV is currently -555.3 hours (3.5 person-months) and the four-week moving average is <i>not improving</i>. TSPI is 1.024 and the four-week moving average is <i>not improving</i>.
Is the project on budget?	Yes	 The MMP2 Project is within established cost performance thresholds The CPI is 1.000 and the four-week moving average is <i>steady</i>. CV is currently 0.0 hours and the four-week moving average is <i>steady</i>. The Project is currently on budget based on provided budget and spending data.
Is scope being managed so there is no scope creep?	Yes	 The work being completed as part of the MMP2 Project is within the scope of the project as defined in the Schedule IV-B Feasibility Study Additional change requests are reviewed and approved based on the established change management process. The MMP2 team drafted Change Request(s) in November 2022. These Change Requests were evaluated and approved by the ESC in December 2022. IV&V will continue to monitor Change Requests as they go through the change management process.



Key indicators

(continued)

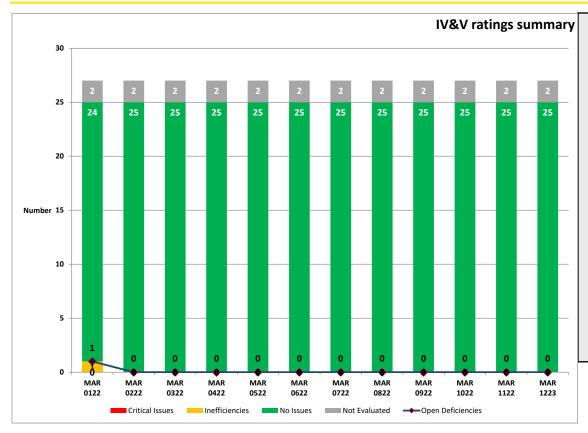
Supporting information

Indicator	Value	Comment
What are the project's future risks?	Steady	 Approved Change Request(s) will impact current timeline; the impact to schedule being determined. Development of draft updated schedule in progress; planned to be reviewed by MMP2 leadership in January 2023. IV&V will conduct analysis on draft updated schedule. The project continues to experience turnover and challenges in retaining development staff; hiring is ongoing to close gaps.
Are the project's risks increasing or decreasing?	Steady	
Are there new or emerging technological solutions that will affect the project's technology assumptions?	No	 New and emerging technologies were considered in the Feasibility Study None have an adverse effect on the project's technological assumptions



IV&V ratings summary

Supporting information



- This chart shows a summary of the IV&V cube facet ratings (red, amber, green and gray), and open deficiencies.
- Facet risk rating totals are as follows:
 - Red (critical issues): 0
 - Amber (issues):
 - Green (no issues): 25
 - Gray (not evaluated): 2
- Open deficiencies: 0
- Conclusions:
 - The MM Program Team has satisfactorily addressed all open deficiencies identified by the IV&V Team.



Open deficiencies and actions

Supporting information

There are no open deficiencies

There are no open deficiencies



Open process improvement recommendations

Supporting information

Recommendation	Actions taken

There are no open process improvement recommendations



Ernst & Young

Assurance | Tax | Transactions | Advisory

About Ernst & Young

Ernst & Young is a global leader in assurance, tax, transaction and advisory services. Worldwide, our 144,000 people are united by our shared values and an unwavering commitment to quality. We make a difference by helping our people, our clients and our wider communities achieve their potential.

For more information, please visit www.ey.com.

Ernst & Young refers to the global organization of member firms of Ernst & Young Global Limited, each of which is a separate legal entity. Ernst & Young Global Limited, a UK company limited by guarantee, does not provide services to clients.

© 2023 Ernst & Young LLP.

All Rights Reserved.

0911-1106924

This publication contains information in summary form and is therefore intended for general guidance only. It is not intended to be a substitute for detailed research or the exercise of professional judgment. Neither Ernst & Young LLP nor any other member of the global Ernst & Young organization can accept any responsibility for loss occasioned to any person acting or refraining from action as a result of any material in this publication. On any specific matter, reference should be made to the appropriate advisor.





Motorist Modernization - Phase II: Office of Motorist Modernization Weekly Status Report for the week ending February 03, 2023

Phase II - Stoplight Report - as of 02/03/2023

Team A - T&R Issuance



/lilestone:	I (01/18/2022)
evelopment:	Green
esting:	Red
usiness Actions:	Green
echnical Debt:	Green
acklog Health:	Green

	Stories	Change	Dev Est	Dev	Stories
Not Started		. \leftrightarrow		0.0%	0.0%
Refinement	-	- \leftrightarrow	-	0.0%	0.0%
Development	-	- \leftrightarrow	-	0.0%	0.0%
Testing	16	+1	128	12.8%	4.3%
Done	351	+1	858	85.6%	95.4%
Blocked	1	-2	16	1.6%	0.3%
Total:	368	- \leftrightarrow	1,002		

J (04/26/2022)
Red
Red
Red
Green
Red

Red				
ries	Change	Dev Est	Dev	Stories
14	. \leftrightarrow	104	5.3%	4.0%
3	+	24	1.2%	0.9%
3	. \leftrightarrow	40	2.0%	0.9%
106	. \leftrightarrow	1,049	53.2%	30.1%
214	+21	640	32.4%	60.8%
12	+1	116	5.9%	3.4%

Full Backlog
Red
Red
Yellow
Green
Red

Stories	Change	Dev Est	Dev	Stories
1,096	-29 🖶	11,722	51.8%	45.4%
28	-4	274	1.2%	1.2%
25	+5 🁚	358	1.6%	1.0%
271	+3	2,977	13.2%	11.2%
960	+25	6,803	30.1%	39.8%
34	-1	476	2.1%	1.4%
2,414	-1	22,610		

Portal/Fleet Team



Not Started Refinement

Testing

Blocked

IFTA/IRP

Development

estone:	L (10/20/2022)
elopment:	Red
ting:	Red
iness Actions:	Red
hnical Debt:	Green
klog Health:	Red

Stories Change Dev Est Dev Stories

476 **55.6% 55.8%**

36 **4.2% 5.2%** 96 **11.2% 7.8%**

80 **9.3% 7.8%**

168 **19.6% 23.4%**

0.0% 0.0%

Stories	Change	Dev Est	Dev	Stories
95		704	98.9%	97.9%
-	- \leftrightarrow	-	0.0%	0.0%
-	+	-	0.0%	0.0%
-	+	-	0.0%	0.0%
-	+	-	0.0%	0.0%
2	*	8	1.1%	2.1%
97	- \leftrightarrow	712		

M (01/26/2023) Red

Green

Full Backlog
Red
Red
Red
Green
Red

Stories	Change	Dev Est	Dev	Storie
585	. 🔷	4,952	69.6%	60.39
9	- \leftrightarrow	40	0.6%	0.99
13	- \leftrightarrow	96	1.3%	1.39
13	. \leftrightarrow	80	1.1%	1.39
348	. \leftrightarrow	1,938	27.2%	35.99
2	- 🔷	8	0.1%	0.29
970	- \leftrightarrow	7,114		

Team B - MV Globals

Current Sprint: Sprint 49 (Ends 02/15/2023)



Milestone:	
Development:	
Testing:	
Business Actions:	
Technical Debt:	
Backlog Health:	

K (08/03/2022)
Red
Red
Green
Green
Green

L (10/19/2022)	
Red	
Red	
Green	
Green	
Red	

Milestone K

Full Backlog
Red
Red
Green
Green
Red

Full Backlog
Red
Red
Green
Green
Red

. 17	

t Sprint 3 (<i>Enas 02/14/2023</i>)					
Milestone:	N (04/18/2023)				
Development:	Yellow				
Testing:	Red				
Business Actions:	Green				
Technical Debt:	Green				
Backlog Health:	Green				

Full Backlog
Green

	Stories	Change	Dev Est	Dev	Stories
Not Started	-	+	-	0.0%	0.0%
Refinement	1	‡	24	2.2%	1.4%
Development	-	- \leftrightarrow	-	0.0%	0.0%
Testing	1	. \leftrightarrow	24	2.2%	1.4%
Done	70	-	1,016	93.4%	95.9%
Blocked	1	+	24	2.2%	1.4%
Total:	73	+	1,088		

Stories	Change	Dev Est	Dev	Stories
47	+4	648	59.1%	58.0%
6	-3 🌲	40	3.6%	7.4%
6	+2	104	9.5%	7.4%
3	. \leftrightarrow	48	4.4%	3.7%
19	+1	256	23.4%	23.5%
-	+	-	0.0%	0.0%
81	+4 👚	1,096		

es	Stories	Change	Dev Est	Dev	Stories
)%	619	+4	6,964	52.0%	57.3%
1%	12	-3 🎍	104	0.8%	1.1%
1%	8	+2	-	0.0%	0.7%
%	4	. \leftrightarrow	72	0.5%	0.4%
%	435	+1	6,216	46.4%	40.3%
)%	2	. \leftrightarrow	40	0.3%	0.2%
	1,080	+4 👚	13,396		

	Stories	Change	Dev Est	Dev	Stories
Not Started	-	- \leftrightarrow	-	0.0%	0.0%
Refinement	-	<u>+</u>	-	0.0%	0.0%
Development	-	- 😛	-	0.0%	0.0%
Testing	-	- \leftrightarrow	-	0.0%	0.0%
Done	-	- 😛	-	0.0%	0.0%
Blocked	-	+	-	0.0%	0.0%
Total:	-	+	-		

Stories	Change	Dev Est	Dev	Stories
-	- 😛	-	0.0%	0.0%
-	<u> </u>	-	0.0%	0.0%
-	- 😛	-	0.0%	0.0%
-	- 😛	-	0.0%	0.0%
202	- 😛	4,822	100.0%	100.0%
-	- \leftrightarrow	-	0.0%	0.0%
202	- \leftrightarrow	4,822		

Enterprise Team

Current Sprint: Sprint 49 (Ends 02/14/2023)



Not Started Refinement Development

Testing Done Blocked

Milestone:	
Development:	
Testing:	
Business Actions:	
Technical Debt:	
Backlog Health:	

,,	
	Milestone J
	Red
	Green
ns:	Green
:	Green
:	Red

	neu					dieen	4
	Green					Green	
	Green					Green	
	Green					Green	
	Red					Green	
Stories	Change	Dev Est	Dev	Stories	Stories	Change	
2	. \leftrightarrow	n/a	n/a	-	-	÷	ſ

n/a

n/a

n/a n/a

n/a n/a

n/a n/a

	Green			
Stories	Change	Dev Est	Dev	Stories
-	‡	n/a	n/a	
-	+	n/a	n/a	
-	†	n/a	n/a	
-	. \leftrightarrow	n/a	n/a	
-	- \leftrightarrow	n/a	n/a	
		n/a	n/a	

Full Backlog
Yellow
Green
Green
Green
Yellow

Stories	Change	Dev Est	Dev	Stories
67	. \leftrightarrow	n/a	n/a	59.8%
-	+	n/a	n/a	0.0%
7	‡	n/a	n/a	6.3%
1	. \leftrightarrow	n/a	n/a	0.9%
36	. \leftrightarrow	n/a	n/a	32.1%
1	. \leftrightarrow	n/a	n/a	0.9%
112	. \leftrightarrow	-		

Florida Smart ID

Current Sprint: Phase III



- Sprint 2 (Enas 02/2)	1/2023)
Milestone:	D (May 2023)
Development:	Green
Testing:	Green
Business Actions:	Yellow
Technical Debt:	Green
Backlog Health:	Green

	Stories	Change	Dev Est	Dev	Stories
ot Started	-	-20	-	n/a	0.0%
efinement	54	+20	-	n/a	96.4%
evelopment	-	+	-	n/a	0.0%
esting	-	+	-	n/a	0.0%
one	2	. \leftrightarrow		n/a	3.6%
locked	-	. \leftrightarrow	-	n/a	0.0%
Total:	56	1	-		

Full Backlog
Green

Stories	Change	Dev Est	Dev	Stories
-	-20	-	n/a	0.0%
54	+20	-	n/a	32.3%
-	+	-	n/a	0.0%
-		-	n/a	0.0%
113		-	n/a	67.7%
-	+	-	n/a	0.0%
167	. \leftrightarrow	-		



Phase II - Stoplight Report - as of 02/03/2023

Team A - T&R Issuance

Current Sprint: Sprint 49 (Ends 02/14/2023)



Milestone:
Development:
Testing:
Business Actions:
Technical Debt:
Backlog Health:

I (01/18/2022)
Green
Red
Green
Green
Green

J (04/26/2022)	
Red	
Red	
Red	
Green	
Red	

	Stories	Change	Dev Est	Dev	Stories	P
Not Started	-	- \leftrightarrow	-	0.0%	0.0%	J
Refinement	-	- \leftrightarrow	-	0.0%	0.0%	J
Development	-	- 😛	-	0.0%	0.0%	J
Testing	16	+1	128	12.8%	4.3%	J
Done	351	+1	858	85.6%	95.4%	J
Blocked	1	-2	16	1.6%	0.3%	J
Total:	368	- \leftrightarrow	1,002			

				1	
MS	Stories	Change	Dev Est	Dev	Stories
J	14	- \leftrightarrow	104	5.0%	4.0%
J	3	- \leftrightarrow	24	1.1%	0.9%
J	3	- \leftrightarrow	40	1.9%	0.9%
J	106	- \leftrightarrow	1,057	50.5%	30.1%
J	214	+21	752	35.9%	60.8%
J	12	+1	116	5.5%	3.4%
	352	+22 👚	2,093		

	Red		
	Red		
	Red		
	Green		
	Red		
Stories	Change	Dev Est	Dev

K (08/02/2022)

ries	Stories	Dev	Dev Est	Change	Stories	MS
.0%	4.0%	5.0%	104	- 🔷	14	J
.9%	0.9%	1.1%	24	-	3	J
.9%	0.9%	1.9%	40	- \leftrightarrow	3	J
.1%	30.1%	50.5%	1,057	_	106	J
.8%	60.8%	35.9%	752	+21	214	J
.4%	3.4%	5.5%	116	+1	12	J
			2,093	+22	352	· · · · · ·
			2,093	+22 👚	352	

-	-	-	0.0%	0.0%
-	- 💝	-	0.0%	0.0%
1	_ 🔷	8	0.4%	0.4%
90	- \leftrightarrow	1,084	58.3%	39.5%
131	- 💝	708	38.1%	57.5%
6	- 🗰	60	3.2%	2.6%
228	- \leftrightarrow	1,860		
_				

Stories

Milestone:	L (10/18/2022)
Development:	Red
Testing:	Red
Business Actions:	Red
Technical Debt:	Green
Backlog Health:	Red

M (01/24/2023)	
Red	
Red	
Yellow	
Green	
Red	

Full Backlog	
Red	
Red	
Yellow	
Green	
Red	

				_	
	Stories	Change	Dev Est	Dev	Stories
Not Started	141	-30 🖶	1,298	49.6%	48.8%
Refinement	21	+1	204	7.8%	7.3%
Development	14	- \leftrightarrow	200	7.6%	4.8%
Testing	57	+3	616	23.5%	19.7%
Done	51	+24 👚	220	8.4%	17.6%
Blocked	5	-2	80	3.1%	1.7%
	289	-2	2,618		

MS	Stories	Change	Dev Est	Dev	Stories
М	351	- \leftrightarrow	3,752	89.2%	94.4%
М	4	-5	46	1.1%	1.1%
М	6	+5	142	3.4%	1.6%
M	1	- \leftrightarrow	60	1.4%	0.3%
М	-	- \leftrightarrow	-	0.0%	0.0%
М	10	- \leftrightarrow	204	4.9%	2.7%
,	372	- \leftrightarrow	4,204		

Stories	Change	Dev Est	Dev	Stories
1,096	-29 🔷	11,722	51.8%	45.4%
28	-4	274	1.2%	1.2%
25	+5	358	1.6%	1.0%
271	+3	2,977	13.2%	11.2%
960	+25	6,803	30.1%	39.8%
34	-1	476	2.1%	1.4%
2,414	-1	22,610		



Motorist Modernization Phase II – February 14, 2023

STATE OF THE STATE







IFTA / IRP Project Update

Key Dates, Activities Milestones

Contract Signed - 06/2020 to Celtic

Deliverables in next 30-60 Days & Status

- Complete Vendor Conversion/Cleansing Data Cycle 4 – 02/20/23
- Audit development Completion- 04/21/23

Important Activities – February

- Initiate Vendor Transactions end-to-end testing in the Stage environment.
- Provide support for Vendor configuration through April 2023.

Key Dependencies/Assumptions

 Stage environment transition to conduct remaining phases of Vendor testing.

<u>IFTA/IRP Specific Risks & Issues –</u> <u>Program Level</u>

• P2 – Issue #75 –IFTA Distribution process – CR#25 resolved.

<u>Team Profile</u>

User Stories: 559* # Developers: 2* # Testers: 5*















Florida Smart ID Project Update

Key Dates, Activities Milestones

Contract Signed - 06/2020 to Thales

Deliverables in next 30-60 Days & Status

Onboarding Additional mDL Vendors –
 04/12/2021 – 06/11/2021

Important Activities

- Amendment 2 /CR-32 FSID P3 Amendment 2 Changes
- Release 3 May 2023
 - Registration/Insurance (HB 0749)
 - Online Authentication
 - High Level Schedule:
 - Requirements Approved 01/23
 - Dev Complete 03/23
 - UAT Complete 04/23
 - Prod Demo 05/23

Key Dependencies/Assumptions

- Keep initial release meaningful, but sized for "success" given short timeline
- Other vendors are dependent upon Thales Remote Enrollment updates

<u>mDL Specific Risks & Issues –</u> <u>Program Level</u>

- Issue 42 Risk 94 FSID Onboarding Realized
- Issue 62 FSID Release 3 Delayed Start

<u>Team Profile</u>

User Stories: 167 # Developers: 1 # Testers: 2+





FLHSMV Integration

Security / Technology

Scope / Schedule





Enterprise Content Management (ECM) Project Update

Key Dates, Activities Milestones

- 06/2020 Contract signed with Next
 Phase Solutions for OnBase Software
- 9/30/22 Amendment for NPS
 Managed Support executed

Important Activities – Feb

- Finalizing conversion verification for final document type (MVVI)
- Production configuration updates completed on 2 Feb 23 (delayed due to state-to-state deployment/Go-Live)
- NPS provided long-term storage Jan 17 and team started pre-staging images for the production conversion (most time intensive part of the conversion process)
 - Evaluating metrics to see if velocity can be increased
- Planning effort for DLSCAN conversion on hold while we focus on production conversion efforts

Key Dependencies/Assumptions

- Production conversion dependent on completion of successful sample conversion
- Availability of Conversion Hardware to begin production conversion

ECM Specific Risks & Issues

Risk 101 – Delays in configuring new documents in OnBase could cause schedule delays (Opened 8/17/21)

Risk 122 – If long term storage isn't procured, the ECM schedule could experience further delays (Closed 1/17/2023)

<u>Team Profile</u>

User Stories: N/A # Developers: 2 # Testers: 3+















Portal Fleet(MyDMV Portal Phase II)Project Update

Key Dates, Activities Milestones

- Milestone L in Sprint 44
 - Working the approved CR31 for Parking Permits (Renewals-Testing Complete, Replacements, Subsequent) Milestone L stories
 - Developing Registration Renewal

Important Activities – Jan/Feb

- Continuing design questions for Kiosk, inventory control, printing and in office pick-up for issuances in portal team backlog
- Designing FSID Authentication

Key Dependencies/Assumptions

- Depends on the approval and prioritization of new features and any features that can be deployed earlier than the approved release schedule.
- Readiness of code from Team A and Globals
 –there's cross team dependencies.

<u>Portal Specific Risks & Issues –</u> <u>Program Level</u>

- Issue 15 2 developer position is opened the team currently has 2 developers.
- Issue 70- Cross team dependency upgraded to an issue. Team is currently impacted by core requirements and coding.

Team Profile # User Stories: 1025 # Developers: 3 # Testers: 8+

